

Contents

Introduction	3
Accessibility	3
Our location	3
Opening hours	4
Travelling to our office	5
Arriving at our office	10
Reception area layout	12
Quiet area	14
Lighting	14
CCTV	14
Language	14
Accessible toilets	15
Baby changing facilities	15
Reception desk	16
Lobby area	17
Maoilbhríde conference room	18
Parnell room	19
Seating area	20
Cathal Brugha room	21
Séan MacDiarmada Room	22
Leaving our office	23
Further information	24

Introduction

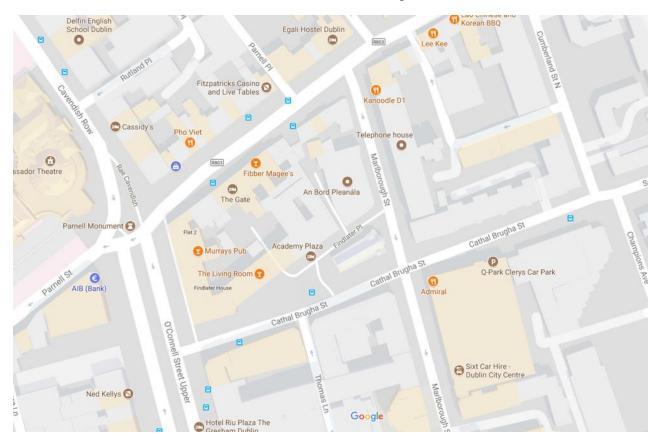
Welcome. This guide has been prepared to help you prepare for your visit to An Bord Pleanála.

Accessibility

An Bord Pleanála's Access Officer is Neil Doherty. If you need to contact Neil or another staff member to help you, please telephone 01 858 8100. You can also contact Neil by email at accessofficer@pleanala.ie or at bord@pleanala.ie. Please contact An Bord Pleanála as soon as possible before your visit if you (or a member of your group) have any access requirements so that we may facilitate you during your visit.

Our location

We are located in the centre of Dublin at 64 Marlborough Street, D01 V902.



Opening hours

Our normal opening hours are:

l l	
Monday	9.15am – 5.30pm
Tuesday	9.15am – 5.30pm
Wednesday	9.15am – 5.30pm
Thursday	9.15am – 5.30pm
Friday	9.15am – 5.30pm
Saturday	Closed
Sunday	Closed
Public holidays, Good	Closed
Friday and certain	
other days	

We are open throughout the day and we do not close for lunch.

On certain other days when our office is closed, we will notify the public that we are closed. We will also notify the public if we need to amend our opening hours in special circumstances.

However, due to exceptional circumstances this might not always be possible. If you are unsure if our office will be open before you visit, please check our website www.pleanala.ie, telephone 01 858 8100 or Lo-Call 1890 275 175 before you travel.

Travelling to our office

There are several transport options available to reach our office – bus, bicycle, LUAS, rail and car. An Bord Pleanála is a partner in the Smarter Travel Workplace Programme and supports a sustainable transport policy for staff and customers. We encourage you to use public transport to visit our office.

The Journey Planner from Transport for Ireland is a comprehensive listing of public transport options and allows you to plan your journey times more accurately from any location in Ireland. The Planner covers bus, rail, tram, taxis, ferries and walking – 120 operators in total – with fully mapped-out route information, printable timetables and details of overall journey times.

The Journey Planner App can be downloaded from www.transportforireland.ie

Dublin Bus	Dublin Bus stops are near our office on
Dubiiii Bus	Dubiiii Bus stops are flear our office off
www.dublinbus.ie	O'Connell Street, Parnell Street, Cathal Brugha
	Street and other streets. The Dublin Bus website
	gives the latest details on wheelchair accessible
	routes, real time bus information and general
	timetables in Dublin.
Bus Éireann	Bus Éireann national and regional bus services
www.buseireann.ie	go to Busáras which is a 10 minutes' walk from
	our office. The Bus Éireann website gives
	timetable, ticket and other information on regional
	and national bus services.
Other Bus Operators	Other bus operators from around Ireland operate
www.transportforieland.ie	services close to our office. The Transport for
	Ireland journey planner can help you identify if
	there is a service near you.

Page 5 of 24

LUAS

www.luas.ie

LUAS Green Line and Red Line services are available to our office.

On the Green Line services to Broombridge you should take the O'Connell Street Upper stop and walk down Cathal Brugha Street. On the Green Line services to Parnell, Sandyford or Bride's Glen you should take the Parnell Stop and walk down Marlborough Street.

On Red Line services you should take the Abbey Street stop and walk up Marlborough Street.

larnród Éireann Irish Rail

www.irishrail.ie

The main train stations in Dublin City are
Connolly and Heuston Stations. Tara Street
Station is served by DART and commuter
services only.

Connolly

An Bord Pleanála's office is within walking distance of Connolly Station and its national, commuter and DART rail services. Our office is about 10 minutes' walk from the station or you can get the LUAS (Red Line) to Abbey Street, and walk up Marlborough Street.

Heuston

Heuston Station serves national and commuter rail services and is located approximately 2 kilometres from our office. There are Dublin Bus services from Heuston Station to the city centre and the LUAS (Red Line) also runs from Heuston Station to Abbey Street.

larnród Éireann - Irish Rail's website gives full details on rail travel options.

Cycling	A Dublin Bikes station is located on Cathal
www.dublinbikes.ie	Brugha Street beside our office, and their website
www.transportforireland.ie	can give the latest availability of bikes and
	spaces at this and other Dublin Bikes stations.
	Bicycle stands are also available on Cathal
	Brugha Street and routes can be found on the
	Transport for Ireland Journey Planner.
	Estimated cycling times to our office from within
	the Greater Dublin area are available on our
	website.
Walking	Estimated walking times to our office within the
	Dublin area are available on our website.
Taxis	Taxis can be obtained throughout the city and
	can drop you outside our office at 64
	Marlborough Street, Dublin 1, D01 V902. A taxi
	stand is located nearby on Cathal Brugha Street.

Car

By car, follow one of the main routes (indicated by a N, for example N1, N4, N11) into the city centre and follow the map for directions to our office. There are traffic restrictions and one-way systems in operation across the city centre.

There is an accessible car park space in front of our office, but there is no general on-street parking around our office. Car parks are available nearby.

Arriving at our office

The entrance to our office is located at 64 Marlborough Street, opposite the Eir building.



When you arrive at the front door, press the blue button on the intercom.



This is a close-up of the buzzer



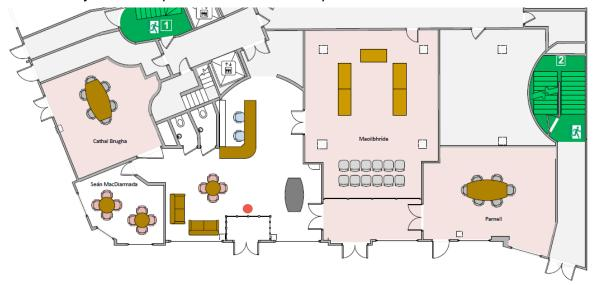
When you press the buzzer, the door will be unlocked for you by a security guard. The door will automatically open inwards away from you. Once the door is open, you can enter the porch. If you require assistance with the external door please speak into the intercom and a security guard will assist you.

When you enter the porch, there are two doors in front of you which will automatically slide apart when you approach the doors. Walk straight ahead and you are in our reception area.



Reception area layout

This is the layout of the public area of our reception area.



- ☐ Area open to the public
- Area closed to the public except during meetings or oral hearings
- Area closed to the public
- You are here when you enter the building

When you are standing with the porch sliding doors behind you, the reception desk is in front of you at the 12 o'clock position. The Maoilbhríde conference room, is on the right-hand side at the 2 o'clock position.



When you are stood with the porch sliding doors behind you, and face to the right-hand side (3 o'clock position), there is the publications stand and there are computers that you can use to access case information. There are 3 computers in total: a computer that is accessible located beside the publications stand, and two computers in the centre stand. There is also the entrance to the Parnell meeting room.



When you are stood with the porch sliding doors behind you, and face to the left-hand side (9 o'clock position), there are the accessible toilets, entrances to the Cathal Brugha and Seán MacDiarmada meeting rooms, seating and tables where you can wait for An Bord Pleanála staff or look at decided files through the public access service.



Assistance, First Aid and other emergencies

If you require assistance at any point during your visit to An Bord Pleanála, please

do not hesitate to speak to one of our staff members or security guards. If you feel

unwell at any time, there is First Aid and a defibrillator available in the reception

area.

In the event of an emergency, please follow the instructions of the reception staff and

security guards and leave by the nearest emergency exit to you. Sometimes an

emergency exit may be behind you. Doors which require buzzers are automatically

unlocked when the fire alarm is activated. If for any reason the door remains locked,

there are release buttons located in green boxes beside the doors. Information

regarding evacuations and emergencies is available in the reception area.

Guide and Assistance Dogs

Guide and Assistance dogs are welcome and water facilities are available for dogs.

Quiet area

The Seán MacDiarmada room is available for those who require a quieter area.

Lighting

We have natural and artificial lighting in our reception area and meetings room.

Lighting may be lowered during presentations and video presentations.

CCTV

Images are recorded in our office for the purpose of crime prevention and for your

personal safety. This system is operated by An Bord Pleanála care of Aramark who

can be contacted on 01 858 8100.

Language

Customers are welcome to use either English or Irish languages.

Accessible toilets

There are two unisex accessible toilets for customer use. The door to each toilet opens outwards towards the reception area. If there are any issues with the toilets, please notify reception staff.





Baby changing facilities

There is a baby changing facility located in the accessible toilet next to the Cathal Brugha Room.

Page 15 of 24

Reception desk

At reception desk, you can:

- Make appeals, applications, referrals and observations.
- Ask to speak to a staff member about a query you have on a case or have documentation checked if making an appeal, application, referral or observation.
- Make a request to view a decided case file.
- Ask to speak to the Access Officer.
- Ask for instructions if you have documents or items to deliver or have an appointment.



There is always at least one receptionist at the reception desk, and normally there are two receptionists. The desk is accessible for all customers who wish to speak to either receptionist, and a loop system is available for customers who may have problems with hearing.

A defibrillator, first aid and fire extinguishers are available near the reception desk.

Visitor information: An Bord Pleanála – April 2020 Page 16 of 24

Lobby area


In the lobby area there is:

- the information / publications stand with leaflets on topics such as:
 - How to make a planning appeal
 - How to make an observation
 - Fees
 - Corporate documents
- Computer area with three computers for searching planning information and our website. One computer is reserved for members of the public who have accessibility requirements.
- The entrance to the Maoilbhríde Conference room. The Maoilbhríde Conference
 Room where oral hearings and other meetings are held. This room is not open
 to the public unless invited or given permission by An Bord Pleanála staff to
 use.
- The entrance to the Parnell room. The Parnell room where meetings are held.
 This room is not open to the public unless invited or given permission by An Bord Pleanála staff to use.



Maoilbhríde conference room

- This room is not open to the public unless invited to attend an event such as a meeting or oral hearing, or if you have been given permission by An Bord Pleanála staff to use.
- If you are attending an event in this room, you will need to be given access by an An Bord Pleanála staff member or security guards.
- If you are speaking at an event and wish to use a presentation or other display
 please contact the person who has invited you to the event or email
 bord@pleanala.ie.
- The Maoilbhríde conference room has a podium that is height adjustable and accessible to all.
- On leaving the room, at the door you will need to press a buzzer located on the right-hand side to unlock the doors. When unlocked walk straight ahead and you will be at the reception desk.
- Staff will guide you in the event of an emergency.





Visitor information: An Bord Pleanála – April 2020 Page 18 of 24

Parnell room

- This room is not open to the public unless invited or given permission by An Bord Pleanála staff to use.
- If you are attending an event in this room, you will need to be given access by a
 member of An Bord Pleanála staff or security guards. When you enter the room,
 there is gentle ramp going upwards immediately. The ramp area is indicated by
 yellow floor tiles.
- On leaving the room the gentle ramp goes downwards towards the doors. The ramp area is indicated by yellow floor tiles.
- At the door you will need to press a buzzer located on the left-hand side to unlock the doors. Walk straight ahead to the next set of doors. Here you will need to press another buzzer to unlock the doors. You will then be in the lobby area of reception.
- Staff will guide you in the event of an emergency.



Visitor information: An Bord Pleanála – April 2020 Page 19 of 24


Seating area

- Seating area where you can wait for An Bord Pleanála staff.
- Models of current and recently decided cases may be on display.
- Table and chairs where you can sit and check documents you are going to give to An Bord Pleanála.
- You can also use the table and chairs to look at cases you have requested through our public access to cases service.



Cathal Brugha room

- This room is not open to the public unless invited to attend an event or given permission by An Bord Pleanála staff to use.
- If attending an event in the Cathal Brugha room the door to this room swings
 open. To enter you need to pull the door towards reception and enter through
 the widest part of the opening. To exit you need to push the door towards the
 reception and leave through the widest part of the opening.
- Staff will guide you in the event of an emergency.





Visitor information: An Bord Pleanála – April 2020 Page 21 of 24

Séan MacDiarmada Room

This room is normally available for the general public to use and you do not require permission to use it if the door is open. This room is quiet and has natural light. In this room you can:

- Wait for An Bord Pleanála staff in a more relaxed area
- Discuss planning matters in private with staff
- Look at cases requested through the public access to decided cases service.
 In the event of an emergency, you should leave the room and proceed to the reception area and follow staff members or security guards' instructions.





Visitor information: An Bord Pleanála – April 2020 Page 22 of 24

Leaving our office


When you have finished your visit to An Bord Pleanála, you leave through the same doors you entered the building on Marlborough Street.

The porch doors will automatically slide apart when you approach them.

As you walk through the porch, the external door onto Marlborough Street should automatically open for you as you walk towards the door. The door will open inwards towards you. You will then exit onto Marlborough Street in front of the Eir building. If you want to go to Cathal Brugha Street, Talbot Street or O'Connell Street you need to turn right. If you want to go to Parnell Street, you need to turn left.

If the door will not open this is because the sensor has been unable to see you. To exit, please take a few steps back towards the reception area and then approach the doors again. The door should now open for you.

If you require assistance with the external door there is a green button located on the porch door frame that will open the external door for you. Alternatively, you can ask the receptionist or security guard for further assistance.



Further information

We have tried to make this guide as accurate as possible. However, An Bord Pleanála will not be held responsible for any action arising out of its use.

If you require this document in an alternative format or for further information, please contact An Bord Pleanála by:

Visiting our offices at:	An Bord Pleanála
Writing to us at:	64 Marlborough Street
	Dublin 1
	D01 V902
Telephoning us on:	(01) 858 8100 or LoCall: 1890 275 175
Emailing us at:	bord@pleanala.ie
Visiting our website:	www.pleanala.ie
Sending us a fax on:	(01) 872 2684

This edition: April 2020.